1575.42MHZ; 20.0 x 20.0 x 4.0mm GPS Patch Antenna

APAE1575R2040ABDD2-T

MSL level: Not Applicable





Pb in ceramic (exempt per RoHS 2002/95/EC Annex (7)).

20.0 x 20.0 x 4.0mm

FEATURES:

- · High Gain
- Compact Size and Low Profile
- Pin type
- Customization Available
- RoHS Compliance

> TYPICAL APPLICATIONS:

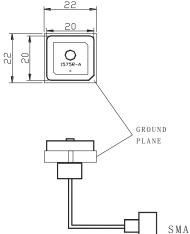
Automotive navigation, Marine buoys, Surveying equipment, Cell phone, Laptop, Healthcare and medical monitoring devices, PND, PDA

> STANDARD SPECIFICATIONS:

Parameters	Min.	Тур.	Max.	Units	Note
Receiving Frequency Range	1575.42±1.023			MHz	
Center Frequency @ 10dB bandwidth	Fo±3.0			MHz	(with adhesive tape on 22mm square ground plane)
-10dB Bandwidth	5.0			MHz	
VSWR at CF			1.5		
Impedance	50			Ω	
Polarization Model	RHCP				
Frequency Temperature Coefficient			20	ppm/°C	

TEST CONDITIONS & TEST SETUP:

Parts shall be measured under a condition (Temp.: 20±15°C, Humidity: 65±20% R.H.)



> PART IDENTIFICATION:

APAE1575R2040ABDD2 - | **Packaging**

T100: 100pcs/box T:1000pcs/box





1575.42MHZ; 20.0 x 20.0 x 4.0mm GPS Patch Antenna

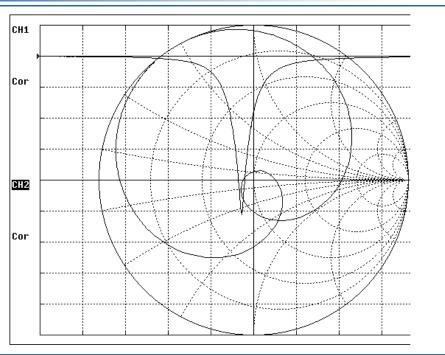
APAE1575R2040ABDD2-T



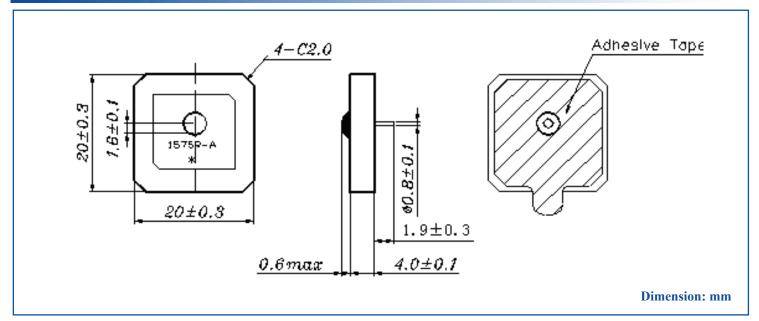


This product is RoHS compliant Pb in ceramic (exempt per RoHS 2002/95/EC Annex (7)).

► IMPEDANCE CHARACTERISTICS



OUTLINE DRAWING:







1575.42MHZ; 20.0 x 20.0 x 4.0mm GPS Patch Antenna

APAE1575R2040ABDD2-T





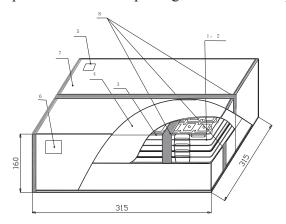
This product is RoHS compliant Pb in ceramic (exempt per RoHS 2002/95/EC Annex (7)).

PACKAGING:

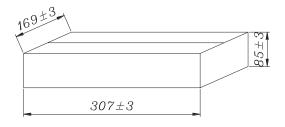
T100 = 2 trays containing a total of 100pcs devices

T = 40 trays containing a total of 2000pcs devices

NOTE: This product is vacuum packaged to reduce the possibility of oxidation and/or contamination during storage.



Inner Box dimensions (unit: mm)



NO.	Name		
1	Inner Box		
2	Package		
3	Vacuum Bag		
4	Certificate of approval		
5	Label		
6	Cushion		
7	Tray		
8	Adhesive tape		

CAUTION:

- (1) Do not apply excess mechanical stress to the component body or terminations. Do not attempt to re-form or bend the components as this will cause damage to the component.
- (2) Do not expose the component to open flame.
- (3) This specification applies to the functionality of the component as a single unit. Please insure the component is thoroughly evaluated in the application circuit.

NOTE:

- 1) The parts are manufactured in accordance with this specification. If other conditions and specifications which are required for this specification, please contact ABRACON for more information.
- 2) ABRACON will supply the parts in accordance with this specification unless we receive a written request to modify prior to an order placement.
- 3) In no case shall ABRACON be liable for any product failure from in appropriate handling or operation of the item beyond the scope of this specification.
- 4) When changing your production process, please notify ABRACON immediately.
- 5) ABRACON Corporation's products are COTS Commercial-Off-The-Shelf products; suitable for Commercial, Industrial and, where designated, Automotive Applications. ABRACON's products are not specifically designed for Military, Aviation, Aerospace, Life-dependant Medical applications or any application requiring high reliability where component failure could result in loss of life and/or property. For applications requiring high reliability and/or presenting an extreme operating environment, written consent and authorization from ABRACON Corporation is required. Please contact ABRACON Corporation for more information.
- 6) All specifications and Marking will be subject to change without notice.

ATTENTION: Abracon Corporation's products are COTS – Commercial-Off-The-Shelf products; suitable for Commercial, Industrial and, where designated, Automotive Applications. Abracon's products are not specifically designed for Military, Aviation, Aerospace, Life-dependant Medical applications or any application requiring high reliability where component failure could result in loss of life and/or property. For applications requiring high reliability and/or presenting an extreme operating environment, written consent and authorization from Abracon Corporation is required. Please contact Abracon Corporation for more information.



