

Is Now Part of



# **ON Semiconductor**®

To learn more about ON Semiconductor, please visit our website at <u>www.onsemi.com</u>

ON Semiconductor and the ON Semiconductor logo are trademarks of Semiconductor Components Industries, LLC dba ON Semiconductor or its subsidiaries in the United States and/or other countries. ON Semiconductor owns the rights to a number of patents, trademarks, copyrights, trade secrets, and other intellectual property. A listing of ON Semiconductor's product/patent coverage may be accessed at www.onsemi.com/site/pdf/Patent-Marking.pdf. ON Semiconductor reserves the right to make changes without further notice to any products herein. ON Semiconductor makes no warranty, representation or guarantee regarding the suitability of its products for any particular purpose, nor does ON Semiconductor assume any liability arising out of the application or use of any product or circuit, and specifically disclaims any and all liability, including without limitation special, consequential or incidental damages. Buyer is responsible for its products and applications using ON Semiconductor dates sheds, regardless of any support or applications information provided by ON Semiconductor. "Typical" parameters which may be provided in ON Semiconductor dates sheds and/or specifications can and do vary in different applications and actual performance may vary over time. All operating parameters, including "Typicals" must be validated for each customer application by customer's technical experts. ON Semiconductor does not convey any license under its patent rights of others. ON Semiconductor products are not designed, intended, or authorized for use on similar classification in a foreign jurisdiction or any devices intended for implantation in the human body. Should Buyer purchase or use ON Semiconductor and its officers, employees, subsidiaries, affliates, and distributors harmless against all claims, costs, damages, and expenses, and reasonable attorney fees arising out or i, directly or indirectly, any lay bed ON Semiconductor and its officers, employees, ween if such claim alleges that ON Semiconductor was negligent regarding the d



# FDS9431A F085

# P-Channel 2.5V Specified MOSFET

# **General Description**

This P-Channel 2.5V specified MOSFET is produced using Fairchild's proprietary, high cell density, DMOS technology. This very high density process has been especially tailored to minimize on-state resistance and yet maintain superior switching performance.

## **Applications**

- DC/DC converter
- Power management
- Load switch

Symbol

VDSS

 $V_{GSS}$ 

 $I_D$ 

 $P_{D}$ 

TJ, Tstq

· Battery protection

# February 2010

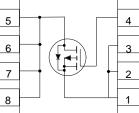
FDS9431A\_F085 P-Channel 2.5V Specified MOSFET

### **Features**

-3.5 A, -20 V.  $R_{DS(ON)} = 0.130 \ \Omega @ V_{GS} = -4.5 \ V$  $\mathsf{R}_{_{\text{DS(ON)}}}$  = 0.180  $\Omega$  @  $\mathsf{V}_{_{\text{GS}}}$  = -2.5 V.

- · Fast switching speed.
- High density cell design for extremely low R<sub>DS(ON)</sub>.
- · High power and current handling capability.
- Qualified to AEC Q101
- RoHS Compliant






1.0

-55 to +150





(Note 1c)

# **Thermal Characteristics**

$R_{\theta JA}$	Thermal Resistance, Junction-to-Ambient	(Note 1a)	50	°C/W
R <sub>θJC</sub>	Thermal Resistance, Junction-to-Case	(Note 1)	25	°C/W

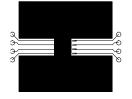
# **Package Marking and Ordering Information**

Operating and Storage Junction Temperature Range

Device Marking	Device	Reel Size	Tape width	Quantity
FDS9431A	FDS9431A_F085	13"	12mm	2500 units

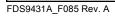
°C

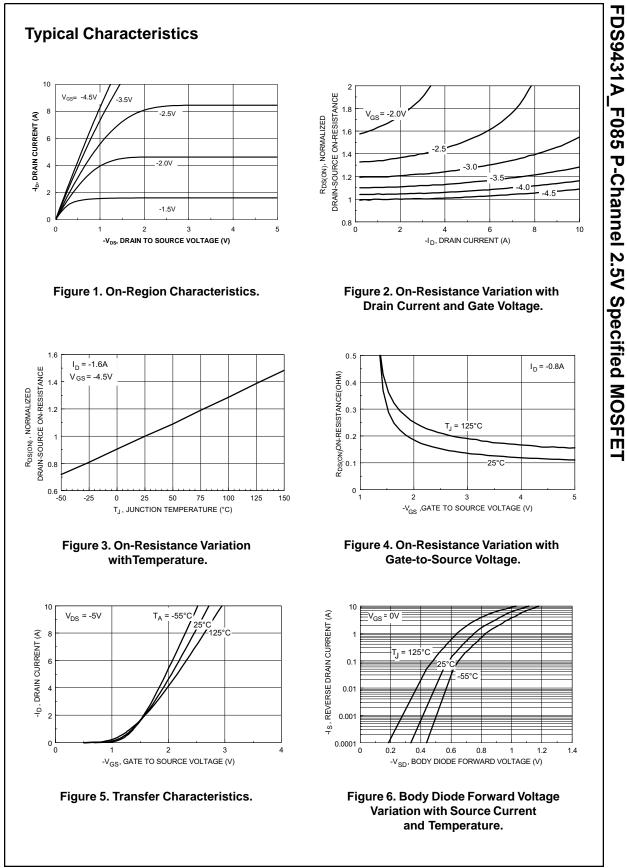
	Parameter	Test Conditions	Min	Тур	Мах	Units
Off Char	acteristics					
BV <sub>DSS</sub>	Drain-Source Breakdown Voltage	V <sub>GS</sub> = 0 V, I <sub>D</sub> = -250 μA	-20			V
<u>ΔBVdss</u> ΔTj	Breakdown Voltage Temperature Coefficient	$I_D$ = -250 µA,Referenced to 25°C		-28		mV/°C
IDSS	Zero Gate Voltage Drain Current	$V_{DS} = -16$ V, $V_{GS} = 0$ V			-1	μA
I <sub>GSSF</sub>	Gate-Body Leakage Current, Forward	$V_{GS} = 8 V, V_{DS} = 0 V$			100	nA
I <sub>GSSR</sub>	Gate-Body Leakage Current, Reverse	$V_{GS} = -8 V, V_{DS} = 0 V$			-100	nA
On Char	acteristics (Note 2)					
V <sub>GS(th)</sub>	Gate Threshold Voltage	$V_{DS} = V_{GS}, I_D = -250 \ \mu A$	-0.4	-0.6	-1	V
<u>ΔVgs(th)</u> ΔTJ	Gate Threshold Voltage Temperature Coefficient	$I_D$ = -250 µA,Referenced to 25°C		2		mV/°C
R <sub>DS(on)</sub>	Static Drain-Source	$V_{GS} = -4.5 V, I_D = -3.5 A$		0.110	0.130	Ω
	On-Resistance	V <sub>GS</sub> = -2.5 V, I <sub>D</sub> = -3.0 A V <sub>GS</sub> = -4.5 V, I <sub>D</sub> = -3.5 A		0.140 0.155	0.180 0.220	Ω
		T <sub>J</sub> =125°C		0.100	0.220	Ω
I <sub>D(on)</sub>	On-State Drain Current	$V_{GS} = -4.5 \text{ V}, \text{ V}_{DS} = -5 \text{ V}$	-10			A
<b>g</b> fs	Forward Transconductance	$V_{DS} = -5 V, I_D = -3.5 A$		6.5		S
Dynamic	Characteristics					
Ciss	Input Capacitance	$V_{DS} = -10 \text{ V}, \text{ V}_{GS} = 0 \text{ V},$		405		pF
Coss	Output Capacitance	f = 1.0 MHz		170		pF
C <sub>rss</sub>	Reverse Transfer Capacitance			45		pF
	g Characteristics (Note 2)	· · · · · ·				
t <sub>d(on)</sub>	Turn-On Delay Time	$V_{DD} = -5 V, I_D = -1 A,$ $V_{GS} = -4.5 V, R_{GEN} = 6 \Omega$		6.5	13	ns
t <sub>r</sub>	Turn-On Rise Time	VGS = 4.0 V, RGEN = 0.12		20	35	ns
t <sub>d(off)</sub>	Turn-Off Delay Time	_		31	50	ns
t <sub>f</sub>	Turn-Off Fall Time			21	35	ns
Q <sub>g</sub>	Total Gate Charge	$V_{DS} = -5 V, I_D = -3.5 A,$ $V_{GS} = -4.5 V$		6	8.5	nC
Q <sub>gs</sub>	Gate-Source Charge	VG3 - 1.0 V		0.8		nC
	Gate-Drain Charge			1.3		nC
-						
Q <sub>gd</sub> Drain-So	Durce Diode Characteristics a Maximum Continuous Drain-Source	0			-2.1	А



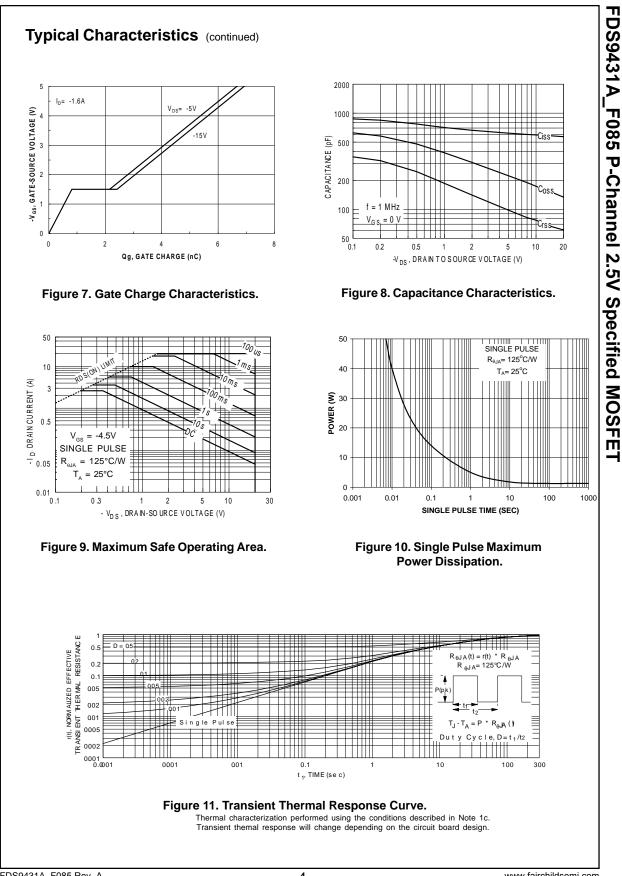
Scale 1 : 1 on letter size paper

2: Pulse Test: Pulse Width  $\leq$  300  $\mu s,$  Duty Cycle  $\leq$  2.0%





FDS9431A\_F085 Rev. A





SEMICONDUCTOR

#### TRADEMARKS

The following includes registered and unregistered trademarks and service marks, owned by Fairchild Semiconductor and/or its global subsidiaries, and is not on exhaustive list of all such tradem

AccuPower™	FRFET <sup>®</sup>	PowerTrench <sup>®</sup>	The Power Franchise
Auto-SPM™	Global Power Resource <sup>SM</sup>	PowerXS™	the ®
Build it Now™	Green FPS™	Programmable Active Droop <sup>™</sup>	puwer
CorePLUS™	Green FPS™ e-Series™	QFET®	franchise TinyBoost™
CorePOWER™	G <i>max</i> ™	QS™	
CROSSVOLT™	GTO™	Quiet Series <sup>™</sup>	TinyBuck™ TinyCalc™
CTL™	IntelliMAX™	RapidConfigure™	TinyLogic®
Current Transfer Logic™	ISOPLANAR™		TINYOPTO™
DEUXPEED®	MegaBuck™		TinyPower™
Dual Cool™	MICROCOUPLER™	Saving our world, 1mW/W/kW at a time™	TinyPWM™
EcoSPARK <sup>®</sup>	MicroFET™	SignalWise™	TinyWire™
EfficentMax™	MicroPak™	SmartMax™	TriFault Detect™
R	MicroPak2™	SMART START™	TRUECURRENT <sup>™*</sup>
F	MillerDrive™	SPM®	μSerDes™
Fairchild®	MotionMax™	STEALTH™	μSerbes
Fairchild Semiconductor®	Motion-SPM <sup>™</sup>	SuperFET™	$\mu$
FACT Quiet Series™	OptiHiT™	SuperSOT™-3	/ Ser Des"
FACT®	OPTOLOGIC®	SuperSOT™-6	UHC®
FAST®	OPTOPLANAR®	SuperSOT™-8	Ultra FRFET™
FastvCore™	®	SupreMOS™	UniFET™
ETBench™		SyncFET™	VCXTM
FlashWriter <sup>®</sup> *	PDP SPM™	Sync-Lock™	VisualMax™
FPS™	Power-SPM™	SYSTEM <sup>®*</sup>	XS™
F-PFS™	FUWEI-OFIVI'''	GENERAL	

#### DISCLAIMER

FAIRCHILD SEMICONDUCTOR RESERVES THE RIGHT TO MAKE CHANGES WITHOUT FURTHER NOTICE TO ANY PRODUCTS HEREIN TO IMPROVE RELIABILITY, FUNCTION, OR DESIGN. FAIRCHILD DOES NOT ASSUME ANY LIABILITY ARISING OUT OF THE APPLICATION OR USE OF ANY PRODUCT OR CIRCUIT DESCRIBED HEREIN; NEITHER DOES IT CONVEY ANY LICENSE UNDER ITS PATENT RIGHTS, NOR THE RIGHTS OF OTHERS. THESE SPECIFICATIONS DO NOT EXPAND THE TERMS OF FAIRCHILD'S WORLDWIDE TERMS AND CONDITIONS, SPECIFICALLY THE WARRANTY THEREIN, WHICH COVERS THESE PRODUCTS.

LIFE SUPPORT POLICY FAIRCHILD'S PRODUCTS ARE NOT AUTHORIZED FOR USE AS CRITICAL COMPONENTS IN LIFE SUPPORT DEVICES OR SYSTEMS WITHOUT THE EXPRESS WRITTEN APPROVAL OF FAIRCHILD SEMICONDUCTOR CORPORATION.

As used herein:

- 1. Life support devices or systems are devices or systems which, (a) are intended for surgical implant into the body or (b) support or sustain life, and (c) whose failure to perform when properly used in accordance with instructions for use provided in the labeling, can be reasonably expected to result in a significant injury of the user.
- 2. A critical component in any component of a life support, device, or system whose failure to perform can be reasonably expected to cause the failure of the life support device or system, or to affect its safety or effectiveness

#### ANTI-COUNTERFEITING POLICY

Fairchild Semiconductor Corporation's Anti-Counterfeiting Policy. Fairchild's Anti-Counterfeiting Policy is also stated on our external website, www.Fairchildsemi.com, under Sales Support.

Counterfeiting of semiconductor parts is a growing problem in the industry. All manufactures of semiconductor products are experiencing counterfeiting of their parts. Customers who inadvertently purchase counterfeit parts experience many problems such as loss of brand reputation, substandard performance, failed application, and increased cost of production and manufacturing delays. Fairchild is taking strong measures to protect ourselves and our customers from the proliferation of counterfeit parts. Fairchild strongly encourages customers to purchase Fairchild parts either directly from Fairchild or from Authorized Fairchild Distributors who are listed by country on our web page cited above. Products customers buy either from Fairchild directly or from Authorized Fairchild Distributors are genuine parts, have full traceability, meet Fairchild's quality standards for handing and storage and provide access to Fairchild's full range of up-to-date technical and product information. Fairchild and our Authorized Distributors will stand behind all warranties and will appropriately address and warranty issues that may arise. Fairchild will not provide any warranty coverage or other assistance for parts bought from Unauthorized Sources. Fairchild is committed to combat this global problem and encourage our customers to do their part in stopping this practice by buying direct or from authorized distributors.

#### **PRODUCT STATUS DEFINITIONS** Definition of Terms

Datasheet Identification	Product Status	Definition
Advance Information	Formative / In Design	Datasheet contains the design specifications for product development. Specifications may change in any manner without notice.
Preliminary	First Production	Datasheet contains preliminary data; supplementary data will be published at a later date. Fairchild Semiconductor reserves the right to make changes at any time without notice to improve design.
No Identification Needed	Full Production	Datasheet contains final specifications. Fairchild Semiconductor reserves the right to make changes at any time without notice to improve the design.
Obsolete	Not In Production	Datasheet contains specifications on a product that is discontinued by Fairchild Semiconductor. The datasheet is for reference information only.

Rev. 147

ON Semiconductor and are trademarks of Semiconductor Components Industries, LLC dba ON Semiconductor or its subsidiaries in the United States and/or other countries. ON Semiconductor owns the rights to a number of patents, trademarks, copyrights, trade secrets, and other intellectual property. A listing of ON Semiconductor's product/patent coverage may be accessed at <u>www.onsemi.com/site/pdf/Patent-Marking.pdf</u>. ON Semiconductor reserves the right to make changes without further notice to any products herein. ON Semiconductor makes no warranty, representation or guarantee regarding the suitability of its products for any particular purpose, nor does ON Semiconductor assume any liability arising out of the application or use of any product or circuit, and specifically disclaims any and all liability, including without limitation special, consequential or incidental damages. Buyer is responsible for its products and applications using ON Semiconductor products, including compliance with all laws, regulations and safety requirements or standards, regardless of any support or applications information provided by ON Semiconductor. "Typical" parameters which may be provided in ON Semiconductor data sheets and/or specifications can and do vary in different applications and actual performance may vary over time. All operating parameters, including "Typicals" must be validated for each customer application by customer's technical experts. ON Semiconductor does not convey any license under its patent rights of others. ON Semiconductor products are not designed, intended, or authorized for use as a critical component in life support systems or any FDA Class 3 medical devices or medical devices with a same or similar classification in a foreign jurisdiction or any devices intended for implantation in the human body. Should Buyer purchase or use ON Semiconductor has against all claims, costs, damages, and expenses, and reasonable attorney fees arising out of, directly or indirectly, any claim of personal injury or death ass

#### PUBLICATION ORDERING INFORMATION

#### LITERATURE FULFILLMENT:

Literature Distribution Center for ON Semiconductor 19521 E. 32nd Pkwy, Aurora, Colorado 80011 USA Phone: 303-675-2175 or 800-344-3860 Toll Free USA/Canada Fax: 303-675-2176 or 800-344-3867 Toll Free USA/Canada Email: orderlit@onsemi.com N. American Technical Support: 800–282–9855 Toll Free USA/Canada Europe, Middle East and Africa Technical Support: Phone: 421 33 790 2910

Japan Customer Focus Center Phone: 81-3-5817-1050 ON Semiconductor Website: www.onsemi.com

Order Literature: http://www.onsemi.com/orderlit

For additional information, please contact your local Sales Representative

© Semiconductor Components Industries, LLC